



HEAVY DUTY SCREEN





The Finlay® 873+ mobile scalper is ideally suited to working in aggregates, sand and gravel, top soil, construction demolition and recycling applications.


This highly versatile machine can be fed either by a tracked mobile crusher, shovel or an excavator and has the capacity to process at a rate of up to 450 Tonnes per hour.

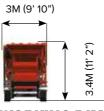
The model is available with hybrid technology consisting of on-board electrical motors permitting the flexibility to run the plant from an outside power supply or standard onboard engine.

FEATURES:


- Screen box angle can be hydraulically adjusted to an angle between 13° to 19°.
- Screen box discharge end raises hydraulically 500mm to facilitate mesh changing.
- Screen box can accept punch plate, cascade fingers, bofa bars and speedharps.
- Galvanised access catwalk on both side of screen
- Oversize conveyor angle can be adjusted from 18° to 24°.
- 1.2m wide Belt feeder complete with 7m3 manual folding hopper.

TRANSPORT DIMENSIONS





WORKING DIMENSION



1 HOPPER/FEEDER

Hopper Capacity: 7m³ (9.16yd³)

Feed height: 3.56m (11' 8") Feed in width: 2.6m (8' 6")

2 UNDERCARRIAGE

Shoe Width: 400mm (16")

Sprocket Centres: 2.92m (9' 5")

Speed: 0.9kph
Gradeability: 27°

3 SCREENBOX

Top deck: 3.66m X 1.53m (12' X 5')

Bottom deck: 3.66m X 1.53m (12' X 5')

Screen Angle: 13° - 19°, hydraulic adjustable

Screen box discharge end raises hydraulically 500mm to facilitate mesh changing

Total screening area: 10.95m² (120ft²)



T-LINK TELEMATICS

T-Link telematics hardware and software along with free seven year data subscription are fitted and installed as standard.

MIDGRADE CONVEYOR

Belt width: 800mm (32")

Working Angle: 22° - 26°

Standard Discharge Height: 3.4m (11' 2") max

Stockpile capacity: 58m3 (76yd3) max

Optional telescopic section

Extended Discharge Height: 4.4m (14' 5") max

Stockpile capacity: 126m3 (165yd3) max

G FINES CONVEYOR

Belt width: 800mm (32")

Belt spec: plain belt

Working Angle: 24° - 28°

Standard Discharge Height: 4m (13' 1") max

Stockpile capacity: 95m3 (124yd3) max

Optional telescopic section

Extended Discharge Height: 5.1m (16' 9") max

6 OVERSIZE PLUS CONVEYOR

Belt width: 1.2m (48")

Working Angle: 18° - 24°

Steel skirted full length of conveyor

Discharge Height: 3.5m (11' 5")

Stockpile capacity: 64m³ (70yd³) max





The material in this document is for information only and is subject to change without notice.

 $Finlay @ assumes no \ liability \ resulting \ from \ errors \ or \ omissions \ in \ this \ document, \ or \ from \ the \ use \ of \ the \ information \ contained \ herein.$

Due to continual product development we reserve the right to change specifications without notice. Product performance figures given in this brochure are for guidance purposes only, this information does not constitute an expressed or implied warranty or guarantee, but shows test examples. These results will vary depending on application. Photographs are for illustrative purposes only; some or all of the machines in the illustrations may be fitted with optional extras. Please check with your Dealer for details on optional extras.

Published and Printed in 2022

